

Frankfurt Airport → Maastricht

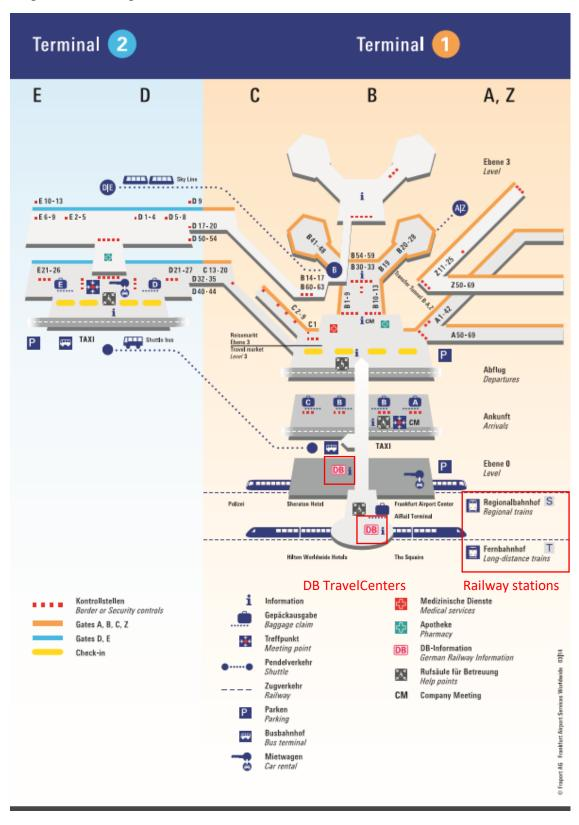
When you arrive at <u>Frankfurt Flughafen (Frankfurt Airport)</u>, you can travel to Maastricht railway station by train. Railway tickets are available in the regional railway station in Terminal 1, B concourse, level 0 and the long-distance train station on level 3 of the AIRail Terminal.

Information and reservations are available in both DB (Deutsche Bahn) TravelCenters. The railway tickets can be bought at the TravelCenters at the railway station. These TravelCenters are open daily from 7 a.m. to 10 p.m. Railway tickets are also available from the vending machines in the regional railway station (see map on the next page).

It is possible to <u>plan your travel</u> in advance. Check always the updates concerning your travel route.



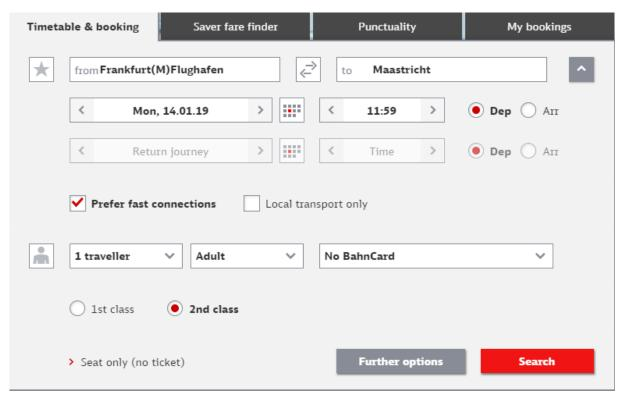
Map Frankfurt Airport



An example: Frankfurt Flughafen (Frankfurt Airport) → Maastricht

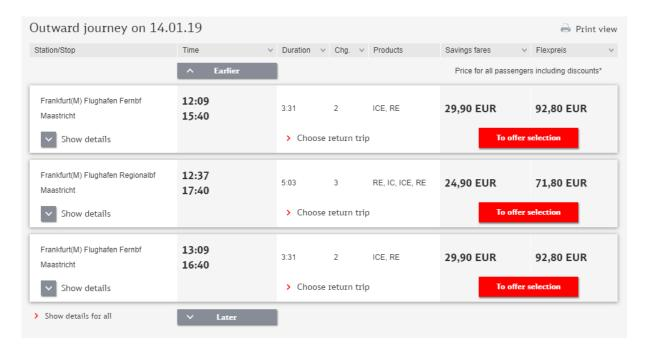


Step 1. Travel information



Step 2. Travel possibilities

Click on 'show details' to see the time table and travel details.



Please note that 'NRW-fare' means that not the whole journey is included in the ticket price that is shown. Click on 'partial fare' to see for which leg of the journey you still need to pay.

Step 3. Booking

If you want to buy your tickets in advance, click on 'to offer selection' to choose the journey you want. You might be asked to fill in your age. Continue to go to register, fill in your personal details and go to the payment method to buy your tickets.

