SBE Alumni Labour Market Perspectives

Dr. Annemarie Künn (ROA, Maastricht University) November 30, 2019





Introduction

- Who am I ?
- Who are you ? (name, nationality, study background)
- On the agenda today
 - What do employers want and how does this match with what you will learn?
 - How employable are SBE graduates?
 - How could your future job look like?



What do employers want and how does SBE add to this?



What do employers require?

	% high level required in job
Developing and implementing new ideas	79%
Solving problems in new or unknown situations	88%
Dealing with complex questions/problems	89%
Making informed judgements based on limited	
information	75%
Taking account of social or ethical considerations	70%
Explaining conclusions or arguments to	
peers/colleagues	85%
Explaining conclusions or arguments to non-experts	76%
Independently gaining new knowledge	90%
Functioning well in an international context	87%

Maastricht University

What do UM alumni offer?

	% high level required in job	% high level of competencies
Developing and implementing new ideas	79%	67%
Solving problems in new or unknown situations	88%	72%
Dealing with complex questions/problems	89%	82%
Making informed judgements based on limited		
information	75%	67%
Taking account of social or ethical considerations	70%	54%
Explaining conclusions or arguments to		
peers/colleagues	85%	78%
Explaining conclusions or arguments to non-experts	76%	62%
Independently gaining new knowledge	90%	80%
Functioning well in an international context	87%	78%

Maastricht University

Employability of SBE & UM graduates

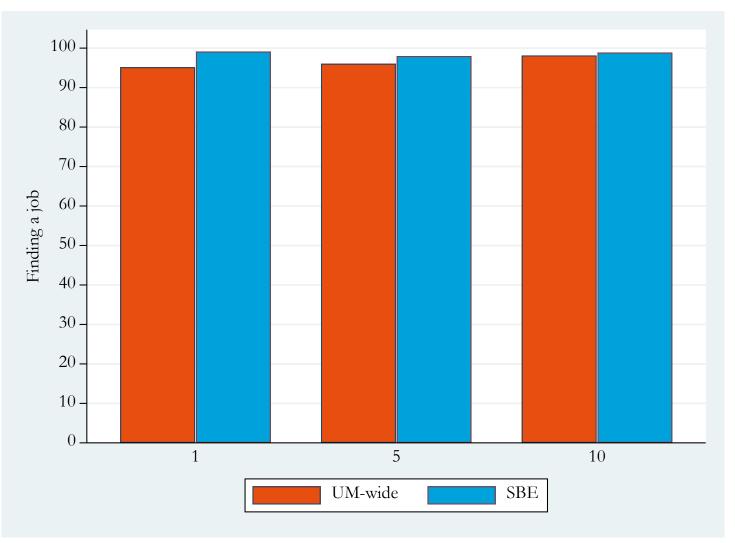


Employability

- Employability is all about being able to find and keep work
- We capture this via our alumni surveys in several indicators.
 - 1.5
 - 5
 - 10 years after graduation



Being able to find work



Maastricht University

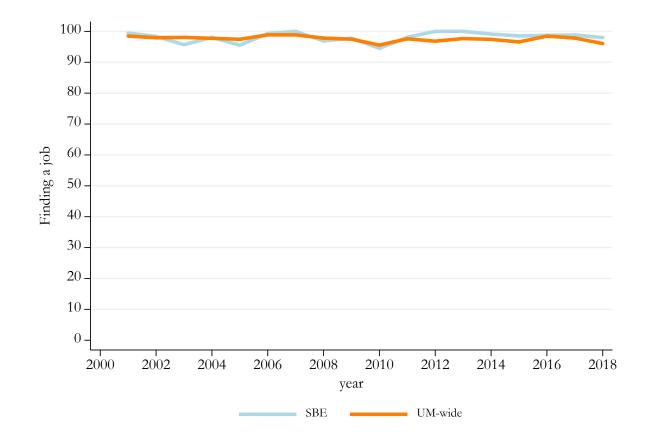
Employment per master

Master	1.5 years after graduation*	5 years after graduation**
Economics	n.a.	96%
International Economic Studies	n.a.	100%
Management of Learning	100%	n.a.
Econometrics and operations research	n.a.	100%
IB	98%	99%
Finance	n.a.	100%
Financial economics	n.a.	96%

* Based on graduation cohorts 2014-2015-2016, ** Based on graduation cohorts 2008-2012

Maastricht University

Trend in employment 5 years after graduation



Maastricht University

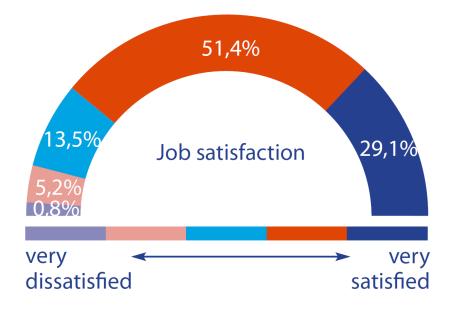
How do SBE graduates rank career aspects?





Rank 1. Job content

81% are (very) satisfied with their current job





- 78% work in an international context
- 82% deal with complex situations
- 80% independently gain new knowledge



Job satisfaction per master



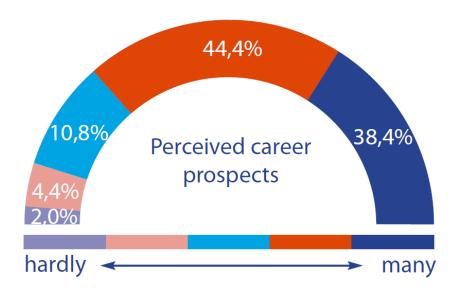
Master	5 years after graduation**
Economics	67%
International Economic Studies	71%
Econometrics and operations research	75%
IB	77%
Finance	83%
Financial economics	95%

** Based on graduation cohorts 2008-2012



Rank 2. Good career prospects

83% perceive (highly) positive career prospects





 86% do not expect to lose their job in the next five years

Maastricht University

Good career opportunities per master

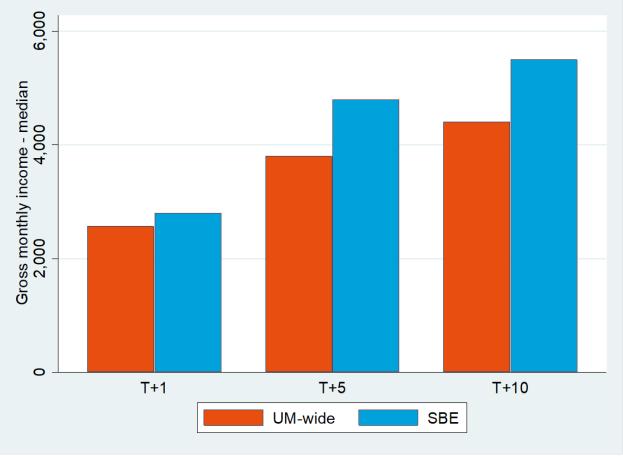


Master	5 years after graduation**
Economics	53%
International Economic Studies	67%
Econometrics and operations research	87%
IB	79%
Finance	83%
Financial economics	81%

** Based on graduation cohorts 2007-2011

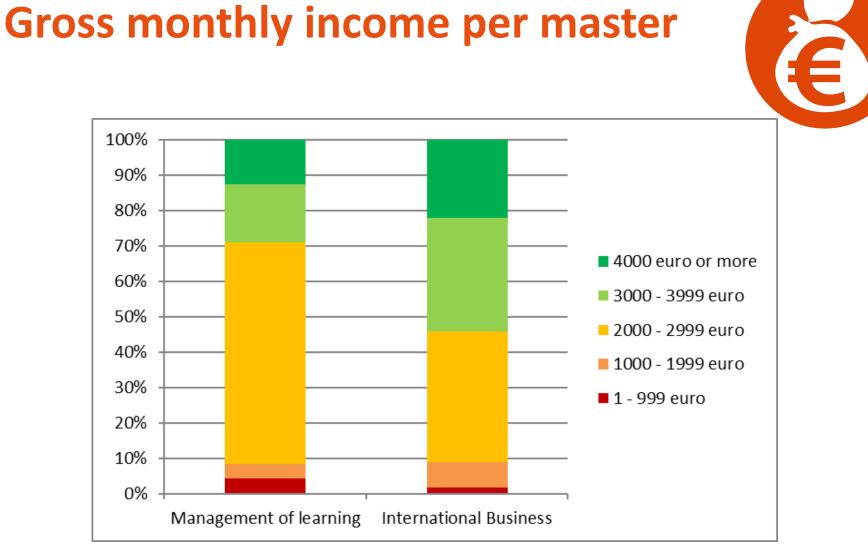


Rank 3. High salary









1,5 years after graduation. Based on graduation cohorts 2014-2015-2016

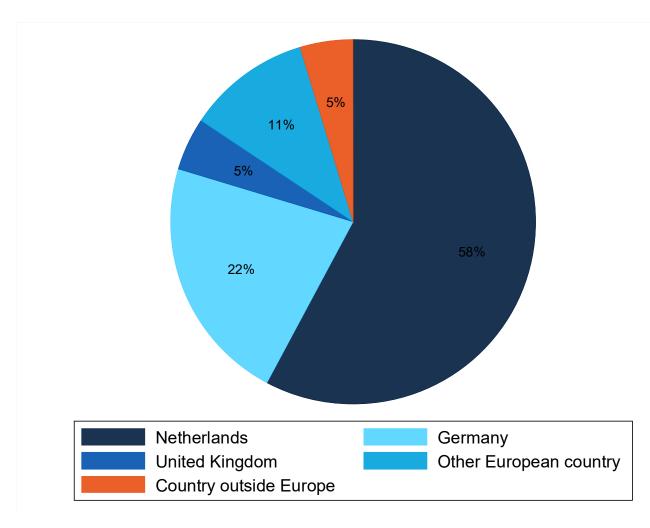


Your future job?

Country Jobs Employers



Where do graduates find work?



Maastricht University

Top 3 occupations SBE graduates

- Management and organization analysts (15%)
- 2. Accountants (12%)
- 3. Finance professionals (7%)
- Advertising and marketing professionals (7%)



Type of jobs SBE graduates per master

Economics	Financial Economics	Econometrics and Operations Research	IB
Consultant	Consultant	Actuary	Consultant
Economist	Financial advisor	Analytical consultant	Industry analyst
Project manager	Statistical analyst	Data scientist	Manager
Accountant	CEO	Financial advisor	Controller



Top 3 industries SBE graduates

- 1. Professional, scientific and technical activities (22%)
- 2. Manufacturing (21%)
- 3. Financial and insurance activities (17%)



Type of employers SBE graduates per master

Economics	Financial Economics	Econometrics and Operations Research	IB
KPMG	Google	CBS	Rabobank
PWC	ING	Aegon	SHELL
European Commision	CBS	ABN Ambro	DHL
Rabobank	PWC	IBM	Deloitte



More information:

Check www.roa-maastricht.nl

OR

Send an email to a.kuenn@maastrichtuniversity.nl

