

Brussels Airport (Zaventem) → Maastricht

In order to travel from <u>Brussels Airport (Zaventem)</u> to Maastricht Railway Station you can use the train. The airport railway station is located below the terminal (basement level 1) near the arrival hall and the departure hall.

Tickets cost around €14,- and the trip will take 1.5 hours -3 hours depending on the journey and the transfers.

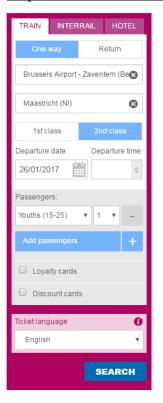
It is possible to <u>plan your travel</u> in advance. Always check for updates concerning your travel route.





An example: Brussels Airport (Zaventem) → Maastricht

Step 1. Travel information

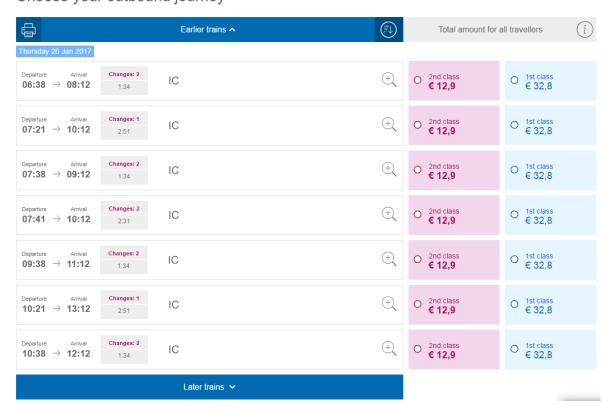


Select **Youths** (**15-25**) if you are under the age of 25. Optional: choose departure or arrival time.

Step 2. Travel possibilities

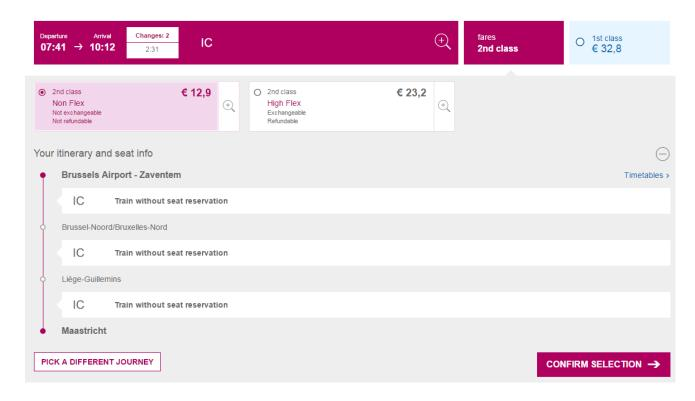
Click on \bigcirc to see the time table and travel details.

Choose your outbound journey



Step 3. Select your journey

Select the journey you want and click on 'confirm selection'.

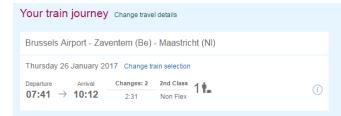


Step 4. Booking

You can choose to receive your tickets in different ways:

- E-ticket: print e-tickets at home or open your tickets on your smartphone via the SNCB Europe app;
- Collect your tickets at the station using the booking reference you receive after booking.

In either way, by filling in your first and last name and by clicking on 'confirm delivery method' you can complete your personal details and choose your payment method.



HOW WOULD YOU LIKE TO RECEIVE YOUR TICKETS?

